

Cat[®] TH417C

TELEHANDLER

Specifications

_					
E	n	a	I	n	e

 Model
 Cat® C3.4B*

 Gross Power
 75 kW/101 hp

 Maximum Torque
 420 N⋅m/1,400 rpm

 Bore
 99 mm

Stroke 99 mm
Displacement 3.4 L

Weights

Operating Weight with Carriage and Forks 12,440 kg

Operating Specifications

Rated Load Capacity	4000 kg
Maximum Lift Height	
Stabilizers Up	15 290 mm
Stabilizers Down	17 300 mm
Maximum Forward Reach	12 700 mm
Top Travel Speed	32.0 km/h
Load at Maximum Height	
Stabilizers Up	1000 kg
Stabilizers Down	3000 kg
Load at Maximum Reach	
Stabilizers Up	0 kg
Stabilizers Down	500 kg
Outside Turning Radius Over Tires	3920 mm

Service Refill Capacities

Fuel Tank	150 L
Hydraulic Tank	90 L

Tires

Standard 14.00-24 16PR TG02

Brakes

Service Brakes	Servo assisted on front axle
Parking Brakes	Mechanical on front axle

Hydraulic System

Maximum System Pressure 250 bar Maximum Pump Flow 150 L/min

Pump Type Variable displacement load sensing axial piston pump

Auxiliary Hydraulic Supply

Intermittent 80 L/min Continuous 60 L/min

Transmission Speeds

manannaarun aheena)
Forward	
1	5.6 km/h
2	10.8 km/h
3	24.3 km/h
4	32 km/h
Reverse	
1	5.5 km/h
2	10.6 km/h
3	23.3 km/h

Boom Performance

Doom i oriormanoo		
Boom Up	14.1 seconds	
Boom Down	11.2 seconds	
Tele In	22.8 seconds	
Tele Out	25.2 seconds	
Crowd Forward (dump)	3.1 seconds	
Crowd Backward	3.5 seconds	
Combined		
Up and Out	30.0 seconds	
Down and In	23.0 seconds	
Drawbar Pull 74.5 kW	96.4 kN	
Bucket Breakout Force to ISO 8313	65 kN	
Boom Breakout Force	60 kN	

Sound


Operator Sound 76 dB(A)
Exterior Sound (74.5 kW Engine) 106 dB(A)



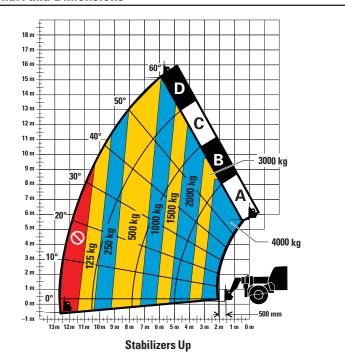
^{*}Meets EU Stage IIIB Emission Standards.

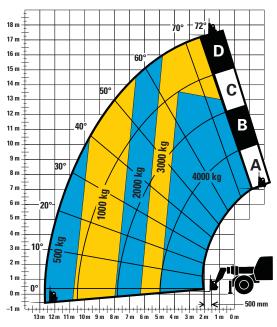
TH417C Telehandler

Dimensions (All dimensions are approximate.)



Load Chart and Dimensions





Stabilizers Down

IMPORTANT

Rated lift capacities shown are with machine equipped with carriage and pallet forks. The machine must be level on a firm surface with undamaged, properly inflated tires. Machine specifications and stability are based on rated lift capacities at specific boom angles and boom lengths. (If specifications

are critical, the proposed application should be discussed with your dealer.)

DO NOT exceed rated lift capacity loads, as unstable and dangerous machine conditions will result.

 $\ensuremath{\mathsf{DO}}$ NOT tip the machine forward to determine the allowable load.

Due to continuous product improvements, machine specifications and/or equipment changes may be made without prior notification.

For more complete information on Cat products, dealer services, and industry solutions, visit us on the web at www.cat.com

AEHQ7027 (06-13)

© 2013 Caterpillar Inc. All Rights Reserved Printed in U.S.A.

Materials and specifications are subject to change without notice. Featured machines in photos may include additional equipment. See your Cat dealer for available options.

CAT, CATERPILLAR, SAFETY.CAT.COM, their respective logos, "Caterpillar Yellow" and the "Power Edge" trade dress, as well as corporate and product identity used herein, are trademarks of Caterpillar and may not be used without permission.

